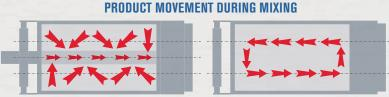


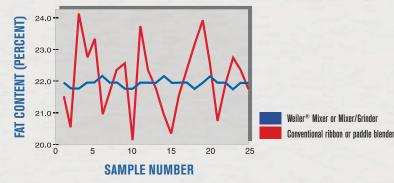
WEILER® MIXERS BUILT TOUGH WITH THE PERFECT MIX OF QUALITY & INNOVATION.

Typical ribbon or paddle mixer.



Weiler[®] twin overlapping, counter-rotating paddle system with unload screw.

FAT ANALYSIS SAMPLE COMPARISON



Weiler[®] mixers are specifically designed to enhance the quality and productivity of your coarse grind and fine grind operations, whether your applications include hamburger patties or extended products from meatballs to lunchmeat to hot dogs. The Weiler[®] difference starts with the homogeneous mixing action of our Twin-Overlapping, Counter-Rotating Paddle System with its reduced paddle RPM and faster mixing times. And we promise you even more with our Polished Food Contact Surfaces that minimize fat separation, decrease sanitation times and maximize yields with reduced product waste. With Weiler[®] mixing technology, we've got you covered.



THE PROVISUR® FAMILY OF PROVEN BRANDS



CHILLING SYSTEMS Available with bottom CO₂ injection.



PADDLE SYSTEM

Twin overlapping, counter-rotating paddle system gives thorough, quick mixing action that is easy and gentle on your product. This paddle design and configuration is a unique Weiler[®] feature.

FEATURES

- CE compliant
- Heavy-duty stainless-steel construction
- Unique twin overlapping, counter-rotating paddles
 - Requires low paddle RPM
 - Provides homogenous mix
 - Minimizes mix time
- Polished food contact surfaces
 - Minimizes fat separation
 - Reduces product waste
 - Reduces sanitation time
 - Increases yields
- Full-length unload screw
 - - Controls discharge rate
 - Integral part of mix action
- Requires minimal horsepower

RAW MATERIAL

- Beef
- Seafood
- Poultry
- Veal

• Pork

• Mutton

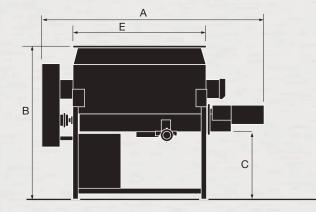
• Other (consult factory)

WEILER[®] MIXER SPECIFICATIONS

TUB HOLDING CAPACITY FOR MIXER

To determine tub holding capacity of product, multiply the PRODUCT WEIGHT in pounds/cubic foot (kg/liter) times the RATED TUB CAPACITY in cubic feet (liters).

EXAMPLE: Product weighs 45 pounds/cubic foot (0.72 kg/liter). Rated Tub Capacity is 60 cubic feet (1,700 liters). Total tub capacity is then $45 \times 60 = 2,700$ pounds (1,225 kg), level to top of the mixing paddles.





MODEL	DIMENSIONS inches (mm)					RATED TUB CAPACITY cubic ft.	FULL TUB CAPACITY cubic ft. (liters)	UNLOAD SCREW DIAMETER inches	PADDLE MOTOR hp (kw)	UNLOAD SCREW MOTOR hp (kw)	SHIPPING WEIGHT pounds (kg)
	A	В		D		(liters)	(11013)	(mm)		n p (AN)	(rig)
M210A	126-9/16	90-1/8	43-1/4	44-3/8	60-7/16	35	53	9	10	7.5	5000
	(3215)	(2289)	(1099)	(1127)	(1535)	(991)	(1501)	(230)	(7.5)	(5.6)	(2268)
M360A	134-1/4	87-7/8	40	49-7/8	84-9/16	60	86	9	15	10	5425
	(3410)	(2232)	(1016)	(1267)	(2148)	(1700)	(2435)	(230)	(11.2)	(7.5)	(2461)
M360B	135-1/2	89-7/16	35-1/2	49-7/8	84-11/32	65	91	12	15	10	5500
	(3442)	(2272)	(902)	(1267)	(2142)	(1841)	(2577)	(305)	(11.2)	(7.5)	(2495)
M5000	160	99-7/8	42-3/8	55-19/32	96-23/32	92	128	16	20	10	8860
	(4065)	(2537)	(1077)	(1412)	(2457)	(2605)	(3624)	(400)	(14.9)	(7.5)	(4019)
M7225	161-1/8	113	49-5/8	66-1/8	96-1/8	129	175	16	30	15	10535
	(4093)	(2870)	(1260)	(1680)	(2442)	(3653)	(4955)	(400)	(22.4)	(11.2)	(4779)
M12900	163-9/16	119-7/8	48	88-25/32	96-25/32	220	279	16	75	15	11220
	(4155)	(3045)	(1219)	(2255)	(2458)	(6230)	(7900)	(400)	(55.9)	(11.2)	(5089)
M16110	188-1/4	124-1/8	52-1/4	88-11/16	120-25/32	275	350	16	75	15	16000
	(4782)	(3153)	(1328)	(2253)	(3068)	(7787)	(9911)	(400)	(55.9)	(11.2)	(7258)

** Rated Tub Capacity = Top Of Paddle System

Note: Rated Tub Capacity is recommended batch size.

*** Full Tub Capacity = Top Of Tub Rim

****NOTE: For installation purposes, please request a certified drawing from our factory.

WE PUT IT ALL ON THE LINE.



Provisur[®] Technologies, Inc.

1116 East Main Street, Whitewater, Wisconsin 53190 USA USA: 262-473-5254 800-558-9507 weilerinfo@provisur.com Europe: +44 (0) 1454 320900 www.weilerinc.com

GRINDERS – MIXER/GRINDERS – MIXERS – MATERIAL HANDLING – DOMINATOR® TECHNOLOGY – TOTAL SYSTEMS ©2010 Provisur® Technologies, Inc.